
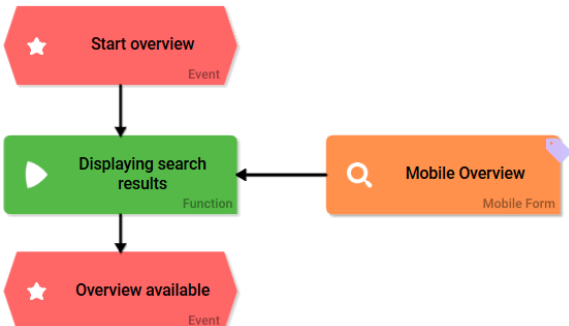


# Mobile Overview

## The Element Mobile Overview

BPaaS 17.3

Element	
Function	The element Mobile Overview is a special <a href="#">Mobile Form</a> containing a mobile instance table. The element is used to display the app's instances on a mobile device.
Connection	Predecessor: <b>none</b> Successor: <b>Function</b>
Example	<p>Mobile Overview is used in an app project's Overview Model:</p> 

### On this Page:

- [The Element Mobile Overview](#)
  - [Configuration Options](#)

### Related Pages:


- [Mobile Form](#)
- [Mobile App - Create](#)
- [Mobile App - Overview](#)

### Related Documentation:

- [MOBILE \(German\)](#)
  - [Formular-Elemente](#)
    - [Instanzta-belle](#)
  - [Mobile Apps](#)
    - [Mobile Suche nach Instanzen](#)

## Configuration Options

Edit the element via the **Edit Sidebar**.

<b>Name</b> <input type="text" value="Mobile Overview"/> 	<b>Name</b> Name of the element within modeling.
<b>ID</b> <input type="text" value="rp02727f33-b7cf-40ef-886e-b4da441295ff"/>	<b>ID (       )</b> The read-only field contains the model ID of the element. Designers can use the ID for example in the <a href="#">search</a> to link the element in other models.
<b>Description</b> <div></div>	<b>Description</b> A commentary field for the modeler. Its content is invisible to users and its sole purpose is internal documentation.

## Hashtags

---

### Hashtags

Possibility to insert your own key terms . The leading hashtag sign **# (hash)** will be inserted automatically.


Use the spacebar to insert multiple hashtags:

### Hashtags

#Procurement #ACME

---

One hashtag may be issued for multiple elements:

**Irene Adler**  
ACME Corp. 

**#Procure**

Drop-down Field:	#Procurement
<b>Department</b>	
Input Field:	#Procurement
<b>Name</b>	
Responsive Form:	#Procurement #ACME
<b>Procurement Request</b>	
EPC Model:	#Procurement
<b>ACME Procurement</b>	