

Working With the Asset Drawer

Starting with PAS 23.1.1, developers can share assets like libraries with all colleagues working on the same PAS system (refer to [Publishing Assets](#) for details). Other users have access to these published assets via the **Asset** drawer, which is directly accessible from within the service panel.

OrderProcessing

Search Criteria

Assets

+ Base Types

Connectors

+ Process

Forms

API

+ Implementation

Libraries

Browse Assets

Libraries

Logging_Lib
1.0.0 | shared

Add

1

Magento_Lib
1.0.0 | shared

Add

2

OpenAILibraryWIP
openAI
First testable version of the openAI Library
1.0.6 | shared

Remove

3

Polymorphic_Lib
1.0.0 | shared

Add

4

Install Version

1.0.6 (Current Version)

1.0.5

1.0.4

You can open or close the **Asset** drawer by clicking on **Assets** in the search box of the service panel.

Via the **Asset** drawer you can

1. [access the documentation of an asset](#) (if available)
2. [add assets to a service](#)
3. [remove assets from a service](#)
4. [manage the version of an asset used in a service](#)

On this Page:

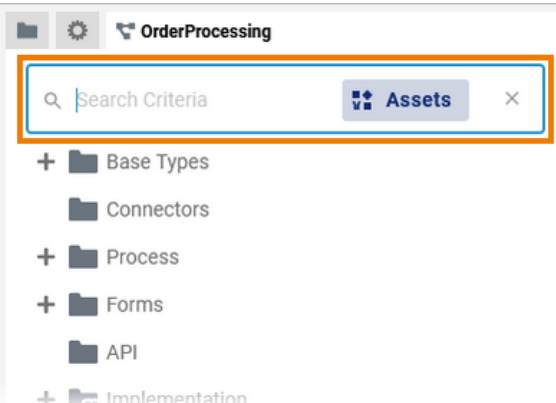
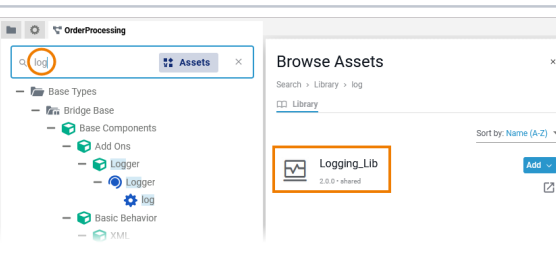
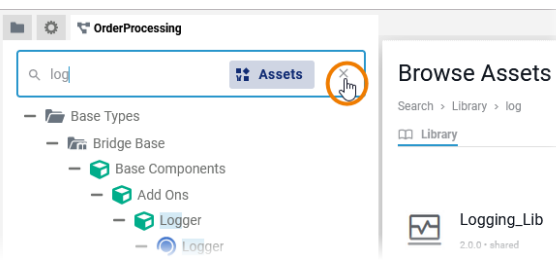

- [Searching the Asset Drawer](#)

Related Pages:

- [Accessing the Asset's Documentation](#)
- [Adding Assets](#)
- [Updating Assets](#)
- [Removing Assets](#)
- [Sharing Designer Content](#)
 - [Publishing Assets](#)
 - [Documenting Assets](#)

Searching the Asset Drawer

With the search box on top of the service panel you can search not only the panel itself, but also the **Asset** drawer for specific contents.

	<p>Click into the search box and enter your search term.</p>
	<p>While typing, the Asset drawer is filtered automatically. Only matching elements are displayed.</p>
	<p>Use Clear search  to reset the search box.</p>