















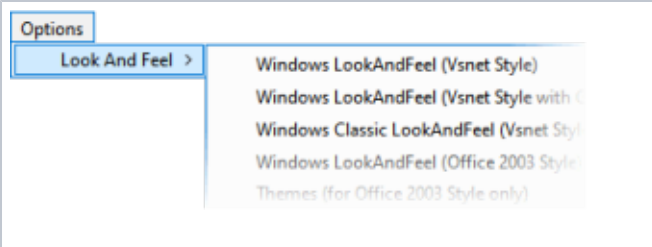




# Overview on the Analyzer Menus

Menu	Toolbar Icon	Menu Item	Hotkey	Description	Related Pages:
<div>Project</div> <div>  New Builder Project      Ctrl+Shift+N   Open Builder Project      Ctrl+Shift+O   Reopen Builder Project      &gt;   Settings   Print      Ctrl+P  Exit      Ctrl+F4 </div>		New Builder Project	Ctrl+Shift+N	Opens the dialog window to create a new Builder project.	<a href="#">How Importing the Service Description</a>
		Open Builder Project	Ctrl+Shift+O	Opens a file chooser dialog to select an existing Builder project.	
		Reopen Builder Project		Shows a list of recently opened Builder projects to select from (for details see below).	
		Settings		Opens the settings dialog of the current Builder project.	
		Print	Ctrl+P		
		Exit	Ctrl+F4		
<div>  D:\E2E Documentation 18\Education Solution  Clear List  <input checked="" type="checkbox"/> Open Last Project On Startup </div>		Reopen Builder Project		<ul style="list-style-type: none"> <li>Select a project from the list to open.</li> <li>Select <b>Clear List</b> to delete all projects from the list.</li> <li>Select <b>Open Last Project On Startup</b> to open the last project with every new start of the Analyzer. Note that this option is only active when the check mark is highlighted.</li> </ul>	
<div>View</div> <div>  Refresh      F5   Messages      Ctrl+Shift+M </div>		Refresh	F5	Refreshes the screen.	
		Messages	Ctrl+Shift+M	Shows the messages window at the bottom of the Analyzer window.	

		Look and Feel	Choose between several different program designs. This documentation uses the <b>Windows LookAndFeel (Vsnet Style)</b> .
		About	Shows version and release date of the Analyzer and its modules.

The Import menu differs between the tools, that are part of the Analyzer.

- Refer to page [Importing the Service Description](#) to get a description of the Import menu of the Trace Analyzer.
- The Regression Test Tool has no import menu at all.