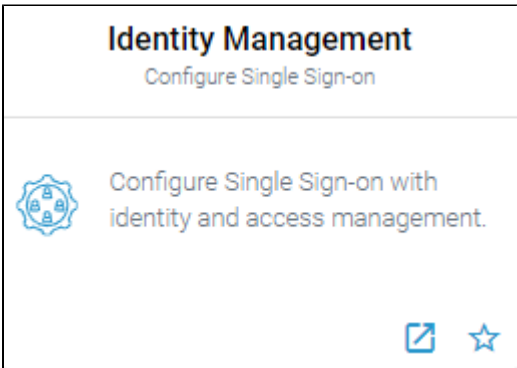


# Working with the Identity Management

## Accessing the Identity Management



In our **Sc  
heer PAS** platform, we use Keycloak as identity management tool.

You can access it via the corresponding tile in the **Sc  
heer PAS Portal**.

Only users with profile **keycloak\_user** are able to see the tile in the portal.

### On this Page:

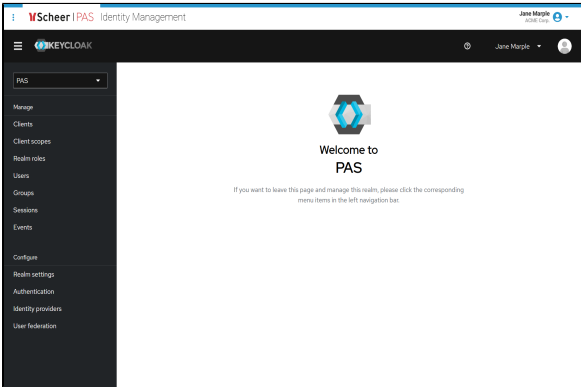
- [Accessing the Identity Management](#)
- [Keycloak: Managing Authentication](#)

### Related Pages:

- [Administrating Users](#)

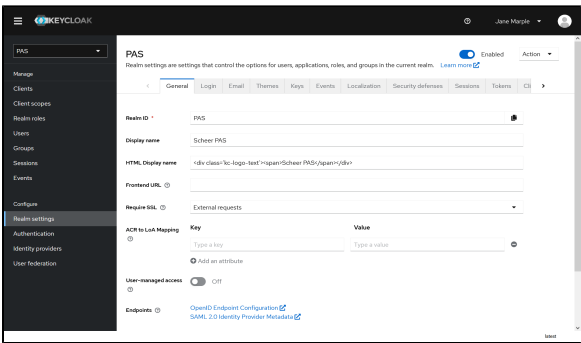
### Related Documentation:

- [Official Keycloak Documentation](#)



If you click the identity management tile, the tool will open within the portal.


## Keycloak: Managing Authentication



**Scheer PAS** uses Keycloak to manage Single Sign-on for the platform.



Service  

| Name ↑  | Type  | Status               | Created/Updated         | Version            |  |
|---|-------|----------------------|-------------------------|--------------------|--|
|  scheer-keycloak | other | <span>running</span> | Sep 8, 2023, 1:06:54 PM | 21.0.2-ebian-11... |  |

In the Official Keycloak Documentation you will find detailed descriptions of all Keycloak functionalities. Please note that the official documentation may vary according to different versions of the tool.

Before consulting the documentation check your Keycloak version:

- O p e n t h e P A S A d m i n i s t r a t i o n a n d s e a r c h f o r K e y c l o a k .

- The version of the running Keycloak service is displayed in column **Version**.