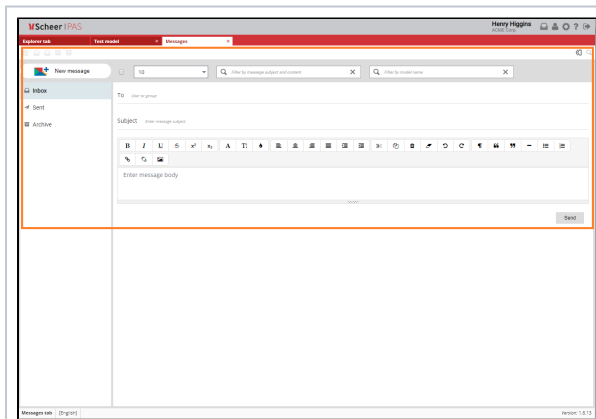


Messaging

Messaging Overview



Messaging system allows communication between users.

This communication can be connected to an **object** or a **model**.

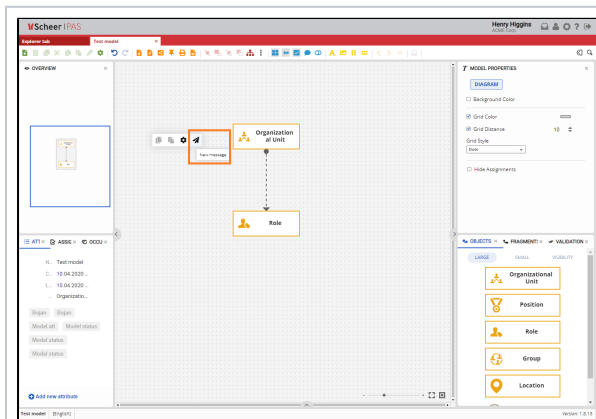
On this Page:

- [Messaging Overview](#)
 - [New message](#)

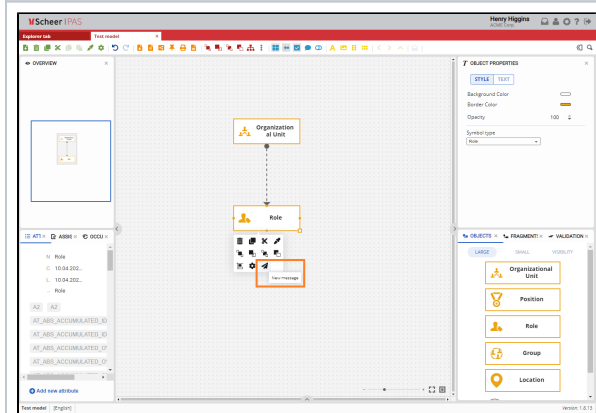
Related Pages:

- [Messages Tab](#)
- [Show messages for model](#)
- [Permissions](#)
- [Canvases](#)
- [Panels](#)
- [Model Toolbar](#)
- [Export and Import](#)
- [Keyboard and Mouse Shortcuts](#)
- [Reusing Objects](#)
- [Messaging](#)
- [Query Wizard](#)

New message



If you want to send a message from the **model**, right click on the canvas area of the model and choose **New message**.



If you want to send a message from an **object**, right click on the object you want to send a message from and choose **New message**.